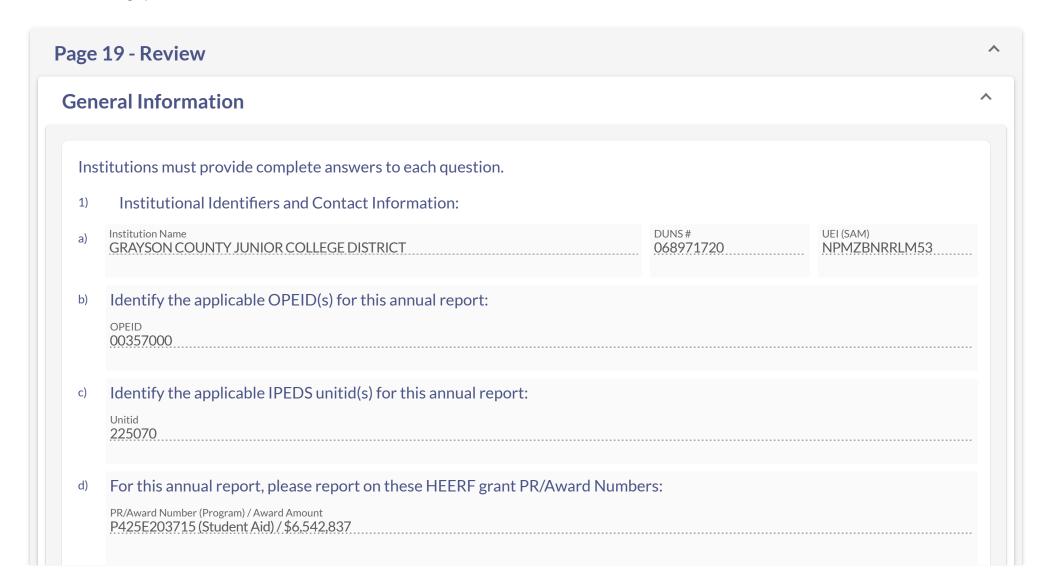
ESF / ESF Reporting / HEER - 068971720 - Year Three - Page 19 - Review

HEER

Recipient Reporting Data Collection - Year Three

Submitted: martins@grayson.edu - 3/24/2023, 7:05:44 PM





	PR/Award Number (Program) / Award Amount
	P425M200810 (Strengthening Institutions Program) / \$666,354
2)	Did you expend all of your HEERF I, II, & III funds available prior to the end of the reporting period, making this your final annual report?
	If your institution did not expend all available HEERF grant funds by the end of the reporting period, and will not have any HEERF expenditures to report after the current reporting period, please respond "YES" indicating that this will be your final annual report.
Web	osites ^
3)	Reporting on institution websites:
a)	HEERF quarterly reporting webpage URL:
	Quarterly Reporting URL https://www.grayson.edu/financialaid/covid-19/required-reporting.html
b)	Student and Institutional Portion Reporting: Provide all active website URLs posted by your campus, or by the institution on behalf of your campus(es), as required by the public posting requirement from the May 13, 2021 notice in the Federal
	Register ² for the student and institutional portion including any active URLs that provide archived information. ³ Student and Institutional Portion URL https://www.grayson.edu/financialaid/covid-19/required-reporting.html
	Student and Institutional Portion URL https://www.grayson.edu/financialaid/covid-19/index.html
	Student and Institutional Portion URL https://www.grayson.edu/financialaid/covid-19/FAQ.html
	Student and Institutional Portion URL https://www.grayson.edu/campus-life/campus-police/Coronavirus%20Info/index.html
	Student and Institutional Portion URL https://www.grayson.edu/campus-life/campus-police/Coronavirus%20Info/covid-19-response-plan/index.html

PR/Award Number (Program) / Award Amount

2500	httpc	//www.	fodora	register.	70V/d	/2021	1010
see	TILLDS:/	/www.	reaerai	register.s	₹ОУ/И	/2021	-10190

How Aid Helped

^

- 4) How has HEERF helped your institution and your students?
 - a) HEERF enabled my institution to continue offering planned programs (i.e., programs of study listed in our course catalog) that were at risk of discontinuation due to pandemic-related factors

Strongly disagree	Disagree	Neutral	Agree	Strongly agree	N/A	Unable to Determine	
-------------------	----------	---------	-------	----------------	-----	---------------------	--

b) HEERF enabled my institution to keep student net prices similar to pre-pandemic levels

ly disagree Disagree Neutral Agree Strongly agree N/A Unable to Determin	ne	N/A	Strongly agree	Agree	Neutral	Disagree	Strongly disagree	
--	----	-----	----------------	-------	---------	----------	-------------------	--

Net price refers to costs covered by students and their families and is calculated by adding tuition, fees, books, supplies, and living costs and subtracting grant and/or scholarship aid (e.g., Pell grants, school-based grants, merit scholarships)

c) HEERF enabled my institution to keep students enrolled by providing them with electronic devices and Internet access

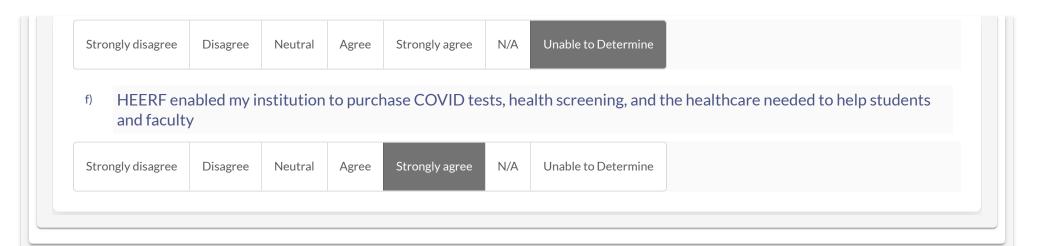
	Unable to Determine	N/A	Strongly agree	Agree	Neutral	Disagree	Strongly disagree	
--	---------------------	-----	----------------	-------	---------	----------	-------------------	--

d) HEERF enabled my institution to keep students enrolled who were at risk of dropping out due to pandemic-related factors by providing direct financial support to students

Str	rongly disagree	Disagree	Neutral	Agree	Strongly agree	N/A	Unable to Determine
-----	-----------------	----------	---------	-------	----------------	-----	---------------------

e) HEERF enabled my institution to keep faculty, staff, employees, and contractors at full salary levels who were at risk of unemployment due to pandemic-related factors

³Include active landing/portal page(s) for quarterly reporting webpage(s). In addition, report any active quarterly reporting webpage(s) not referenced or linked from landing or portal pages including those that were published prior to quarterly reporting guidance (https://www2.ed.gov/about/offices/list/ope/heerfquarterlyreport2022.pdf)





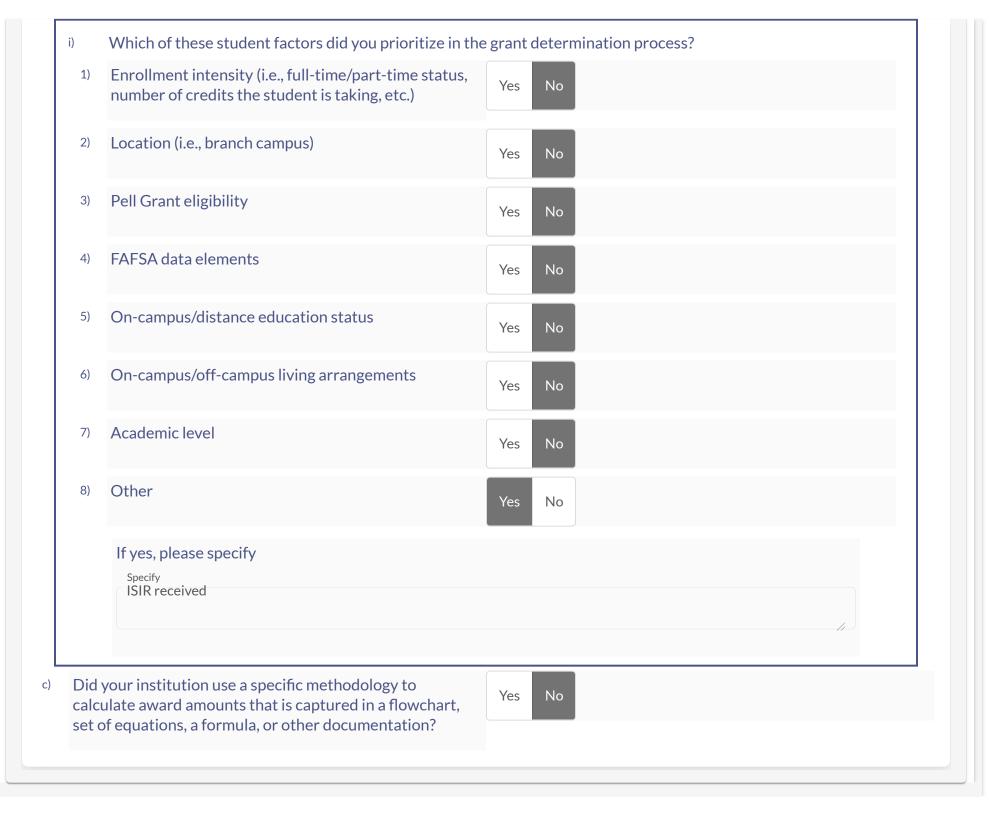


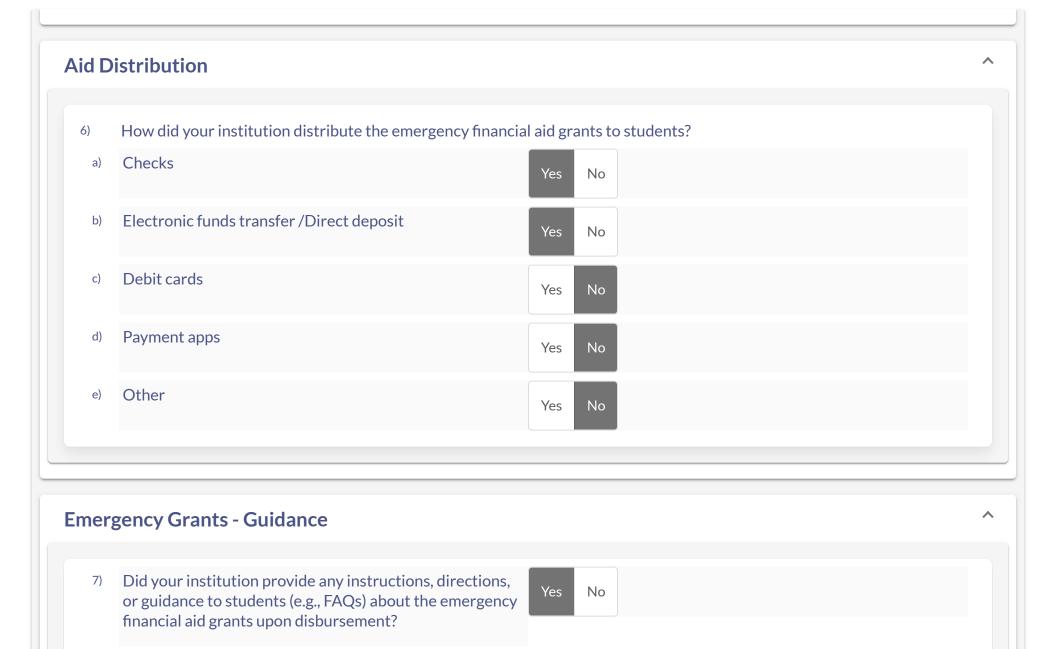
a) Did you ask students to apply for funds?

Yes No

b) Did you use any institutional administrative data (preexisting data that did not come from a HEERF-specific application form) in determining the amount of funds awarded to students?

Yes No





Upload PDF/MS Word document instructions, directions, or guidance. Include screenshots of relevant websites

Size

Last Modified

The grantee has uploaded 2 file(s) in response to this question.

File Name

heerf debt relief disbursement notification.pdf	250.4 KB	3/20/2023, 4:24:27 PM
heerf funds disbursement notification.pdf	96.2 KB	3/20/2023, 4:24:27 PM

Emergency Grants - Counts, Student, and Institution Funds

What percentage of students received emergency grants and how much did students receive in emergency grants by fund type and student type?

Note: Institutions must provide complete answers to each question.

a) Complete the following table:

When IPEDS definitions apply (categories labeled with "(IPEDS categories)" in the form), use the same category for each student that is used to report to IPEDS. For the second and third annual HEERF reports (reporting on calendar years 2021 and 2022 in early 2022 and early 2023 respectively), if a student is not reported to IPEDS, for example because they are not enrolled for credit in courses that could lead to an award, then report that student under "Students not categorized in IPEDS." In the fourth, and fifth annual HEERF reports "Students not categorized in IPEDS" will no longer be an option in the form and institutions will need to track all of their students (regardless of if they would be included in IPEDS enrollment counts) and categorize them using the IPEDS classification methodology

Emergency Financial Aid Grants Awarded to Students: Report only disbursements related to Emergency Financial Aid Grants including using those grants to satisfy outstanding accounts. Any disbursements unrelated to Emergency Financial Aid Grants should not be included in the reported expenditures

	Undergraduate ₆ full-time ₈ Pell grant recipients ₉	Undergraduate ₆ full-time ₈ Non- Pell grant recipients ₁₀	Undergraduate ₆ part-time Pell grant recipients	Undergraduate ₆ part-time Non- Pell grant recipients	Graduate full-time recipients	Graduate part-time recipients	Other ₇	Total
Number of Students How many students were enrolled? (unduplicated	Number	Number	Number	Number	Number	Number	Number	Total
	1,089	1,175	667	1,619	O	O	O	4,550

	Undergraduate ₆ full-time ₈ Pell grant recipients ₉	Undergraduate ₆ full-time ₈ Non- Pell grant recipients ₁₀	Undergraduate ₆ part-time Pell grant recipients	Undergraduate ₆ part-time Non- Pell grant recipients	Graduate full-time recipients	Graduate part-time recipients	Other ₇	Total
count for the reporting period)								
Number of HEERF Student Recipients - Emergency Grants to Students (unduplicated) How many students received HEERF emergency financial aid grants? (unduplicated across all HEERF		Number 253	Number 375	Number 216	Number O	Number O	Number O	Total 1,533
sections) HEERF (a)(1) Student Aid Portion Amount Disbursed What was the amount disbursed directly to students as Emergency	Amount \$562,552.50	Amount \$ 200,436.11	Amount \$312,893.99	Amount \$ 160,395.80	Amount \$0.00	Amount \$0.00	Amount \$ 0.00	Total \$1,23

	Undergraduate ₆ full-time ₈ Pell grant recipients ₉	Undergraduate ₆ full-time ₈ Non- Pell grant recipients ₁₀	Undergraduate ₆ part-time Pell grant recipients	Undergraduate ₆ part-time Non- Pell grant recipients	Graduate full-time recipients	Graduate part-time recipients	Other ₇	Total
Financial Aid Grants?								
HEERF (a)(1) Student Aid Portion Amount Disbursed What was the amount of Emergency Financial Aid Grants applied to satisfy student's outstanding account balance upon receiving affirmative written consent from students to do so? If funds were not used for this purpose, report \$0. Include only amounts that benefited	Amount \$ 0.00	Amount \$ 0.00	Amount \$0.00	Amount \$0.00	Amount \$ 0.00	Amount \$0.00	Amount \$0.00	Total \$0.00

	Undergraduate ₆ full-time ₈ Pell grant recipients ₉	Undergraduate ₆ full-time ₈ Non- Pell grant recipients ₁₀	Undergraduate ₆ part-time Pell grant recipients	Undergraduate ₆ part-time Non- Pell grant recipients	Graduate full-time recipients	Graduate part-time recipients	Other ₇	Total
students who directly received Emergency Financial Aid Grants.								
HEERF (a)(1) Institutional Portion Amount Disbursed What was the amount disbursed directly to students as Emergency Financial Aid Grants?	Amount \$ 0.00	Amount \$ 0.00	Amount \$ 0.00	Amount \$ 0.00	Amount \$0.00	Amount \$ 0.00	Amount \$0.00	Total \$0.00
HEERF (a)(1) Institutional Portion Amount Disbursed What was the amount of Emergency Financial Aid Grants applied to satisfy student's	Amount \$ 0.00	Amount \$ 0.00	Amount \$ 0.00	Amount \$0.00	Amount \$0.00	Amount \$ 0.00	Amount \$0.00	Total \$0.00

	Undergraduate ₆ full-time ₈ Pell grant recipients ₉	Undergraduate ₆ full-time ₈ Non- Pell grant recipients ₁₀	Undergraduate ₆ part-time Pell grant recipients	Undergraduate ₆ part-time Non- Pell grant recipients	Graduate full-time recipients	Graduate part-time recipients	Other ₇	Total
outstanding								
account								
balances								
upon								
receiving								
affirmative								
written								
consent from								
students to								
do so? If funds								
were not used								
for this								
purpose,								
report \$0.								
Include only								
amounts that								
benefited								
students who								
directly								
received								
Emergency								
Financial Aid								
Grants.								
If funds were used								
to discharge								
account balances as								
lost revenue using								
institutional funds								
without affirmative								
written consent, do not report here,								

	Undergraduate ₆ full-time ₈ Pell grant recipients ₉	Undergraduate ₆ full-time ₈ Non- Pell grant recipients ₁₀	Undergraduate ₆ part-time Pell grant recipients	Undergraduate ₆ part-time Non- Pell grant recipients	Graduate full-time recipients	Graduate part-time recipients	Other ₇	Total
report in 9b as unpaid student accounts receivable or other student account debts.								

⁶For students in both undergraduate and graduate categories, classify as a graduate student.

Emergency Grants - (a)(2), (a)(3), and (a)(4) Funds

What percentage of students received emergency grants and how much did students receive in emergency grants by fund type and student type?

Note: Institutions must provide complete answers to each question.

a) Complete the following table:

When IPEDS definitions apply (categories labeled with "(IPEDS categories)" in the form), use the same category for each student that is used to report to IPEDS. For the second and third annual HEERF reports (reporting on calendar years 2021 and 2022 in early 2022 and early 2023 respectively), if a student is not reported to IPEDS, for example because they are not enrolled for credit in courses that could lead to an award, then report that student under "Students not categorized in IPEDS." In the fourth, and fifth annual HEERF reports "Students not categorized in IPEDS" will no longer be an option in the form and institutions will need to track all of their students (regardless of if they would be included in IPEDS enrollment counts) and categorize them using the IPEDS classification methodology

Emergency Financial Aid Grants Awarded to Students: Report only disbursements related to Emergency Financial Aid Grants including using those grants to satisfy outstanding accounts. Any disbursements unrelated to Emergency Financial Aid Grants should not be included in the reported expenditures

⁷Students that are not considered undergraduate or graduate students, for example, non-credit students.

⁸For students who had multiple enrollment intensities, classify as full-time.

⁹Designate the student as a Pell grant recipient if the student was a Pell grant recipient at any time within the applicable reporting period.

¹⁰Includes non-FAFSA filers.

	Undergraduate ₆ full-time ₈ Pell grant recipients ₉	Undergraduate ₆ full-time ₈ Non- Pell grant recipients ₁₀	Undergraduate ₆ part-time Pell grant recipients	Undergraduate ₆ part-time Non- Pell grant recipients	Graduate full-time recipients	Graduate part-time recipients	Other ₇	Total
HEERF (a)(2) Amount Disbursed (HBCUs, TCCUs, MSIs, and SIP) What was the amount disbursed directly to students as Emergency Financial Aid Grants? If funds were not used for this purpose, report \$0.	Amount \$0.00	Amount \$ 0.00	Amount \$ 0.00	Amount \$ 0.00	Amount \$0.00	Amount \$0.00	Amount \$ 0.00	Total \$0.00
HEERF (a)(2) Amount Disbursed (HBCUs, TCCUs, MSIs, and SIP) What was the amount of Emergency Financial Aid Grants applied to satisfy student's outstanding account balances upon	Amount \$ 0.00	Amount \$ 0.00	Amount \$ 0.00	Amount \$ 0.00	Amount \$0.00	Amount \$0.00	Amount \$ 0.00	Total \$0.00

	Undergraduate ₆ full-time ₈ Pell grant recipients ₉	Undergraduate ₆ full-time ₈ Non- Pell grant recipients ₁₀	Undergraduate ₆ part-time Pell grant recipients	Undergraduate ₆ part-time Non- Pell grant recipients	Graduate full-time recipients	Graduate part-time recipients	Other ₇	Total
receiving								
affirmative								
written consent								
from students								
to do so? If								
funds were not								
used for this								
purpose, report								
\$0. Include only								
amounts that								
benefited								
students who								
directly								
received								
Emergency								
Financial Aid								
Grants.								
If funds were used to								
discharge account								
balances as lost								
revenue using								
institutional funds								
without affirmative								
written consent, do not report here, report in								
9b as unpaid student								
accounts receivable or								
other student account								
debts.								

 $^{^6}$ For students in both undergraduate and graduate categories, classify as a graduate student.

Emergency Grants - Min/Max, Calculated Totals, and Averages

What percentage of students received emergency grants and how much did students receive in emergency grants by fund type and student type?

Note: Institutions must provide complete answers to each question.

a) Complete the following table:

When IPEDS definitions apply (categories labeled with "(IPEDS categories)" in the form), use the same category for each student that is used to report to IPEDS. For the second and third annual HEERF reports (reporting on calendar years 2021 and 2022 in early 2022 and early 2023 respectively), if a student is not reported to IPEDS, for example because they are not enrolled for credit in courses that could lead to an award, then report that student under "Students not categorized in IPEDS." In the third, fourth, and fifth annual HEERF reports "Students not categorized in IPEDS" will no longer be an option in the form and institutions will need to track all of their students (regardless of if they would be included in IPEDS enrollment counts) and categorize them using the IPEDS classification methodology

Emergency Financial Aid Grants Awarded to Students: Report only disbursements related to Emergency Financial Aid Grants including using those grants to satisfy outstanding accounts. Any disbursements unrelated to Emergency Financial Aid Grants should not be included in the reported expenditures

	Undergraduate ₆ full-time ₈ Pell grant recipients ₉	Undergraduate ₆ full-time ₈ Non- Pell grant recipients ₁₀	Undergraduate ₆ part-time Pell grant recipients	Undergraduate ₆ part-time Non- Pell grant recipients	Graduate full-time recipients	Graduate part-time recipients	Other ₇	Total
Minimum and maximum award Minimum (non- zero amount) combined	Amount \$ 500.00	Amount \$ 328.00	Amount \$ 85.60	Amount \$ 102.00	Amount \$0.00	Amount \$0.00	Amount \$0.00	Overall \$85.60

⁷Students that are not considered undergraduate or graduate students, for example, non-credit students.

⁸For students who had multiple enrollment intensities, classify as full-time.

⁹Designate the student as a Pell grant recipient if the student was a Pell grant recipient at any time within the applicable reporting period.

¹⁰Includes non-FAFSA filers.

¹³Do NOT include funds from the Institutional Resilience and Expanded Postsecondary Opportunity (IREPO) funds as part of this annual performance report.

	Undergraduate ₆ full-time ₈ Pell grant recipients ₉	Undergraduate ₆ full-time ₈ Non- Pell grant recipients ₁₀	Undergraduate ₆ part-time Pell grant recipients	Undergraduate ₆ part-time Non- Pell grant recipients	Graduate full-time recipients	Graduate part-time recipients	Other ₇	Total
(combined across HEERF funds) amount awarded to any one student who received any HEERF funds.								
Minimum and maximum award Maximum combined (combined across HEERF funds) amount awarded to any one student who received any HEERF funds.	Amount \$ 9,633.00	Amount \$ 6,422.00	Amount \$ 13,056.00	Amount \$14,588.00	Amount \$0.00	Amount \$ 0.00	Amount \$ 0.00	Overall \$14,588.
HEERF Amount of Grants Disbursed What was the amount of grants disbursed to students through all HEERF funds?	Amount \$562,552.50	Amount \$200,436.11	Amount \$312,893.99	Amount \$160,395.80	Amount \$0.00	Amount \$0.00	Amount \$0.00	Total \$1,236,2

	Undergraduate ₆ full-time ₈ Pell grant recipients ₉	Undergraduate ₆ full-time ₈ Non- Pell grant recipients ₁₀	Undergraduate ₆ part-time Pell grant recipients	Undergraduate ₆ part-time Non- Pell grant recipients	Graduate full-time recipients	Graduate part-time recipients	Other ₇	Total
Average HEERF Amount Awarded Among students who received HEERF emergency financial aid grants, what was the average award	Amount \$816.48	Amount \$792.24	Amount \$834.38	Amount \$742.57	Δmount	Δmount	∆mount	Total \$806.44
average award amount per student?								

⁶For students in both undergraduate and graduate categories, classify as a graduate student.

Emergency Grants - Title IV

What percentage of students received emergency grants and how much did students receive in emergency grants by fund type and student type?

Note: Institutions must provide complete answers to each question.

^

 $^{^{7}} Students\ that\ are\ not\ considered\ undergraduate\ or\ graduate\ students, for\ example,\ non-credit\ students.$

 $^{^{8}}$ For students who had multiple enrollment intensities, classify as full-time.

⁹Designate the student as a Pell grant recipient if the student was a Pell grant recipient at any time within the applicable reporting period.

¹⁰Includes non-FAFSA filers.

Based on the Department's Final Regulations issued on May 14, 2021 (86 FR 26608, available at https://www.federalregister.gov/d/2021-10190), students are not required to be eligible for Title IV student financial aid in order to receive HEERF emergency financial aid grants. Title IV eligibility for this question is based on the number of students for whom the institution has received an Institutional Student Information Record (ISIR) plus the number of students who completed any alternative form developed by the institution. In reporting these data, students should be classified as Title IV eligible if they were determined to be Title IV eligible at any point during the reporting period. i) The percentage of students enrolled in your institution who were NOT Title IV eligible throughout their enrollment during the reporting period is Percentage of Enrolled Students Not Eligible 81.52%. c) Among students who received emergency financial aid grants, how many were NOT Title IV eligible throughout their enrollment during the reporting period? Students Not Eligible Who Received Grants 321. i) The percentage of students who received emergency financial aid grants who were not Title IV eligible throughout their enrollment during the reporting period? Students Not Eligible Who Received Grants 20.94%.		Among the students enrolled in your institution, how many were NOT Title IV eligible throughout their enrollment during the reporting period? Enrolled Students Not Eligible 3,709	
during the reporting period is Percentage of Enrolled Students Not Eligible 81.52% Among students who received emergency financial aid grants, how many were NOT Title IV eligible throughout their enrollment during the reporting period? Students Not Eligible Who Received Grants 321 The percentage of students who received emergency financial aid grants who were not Title IV eligible throughout their enrollment during the reporting period is Percentage of Students Not Eligible Who Received Grants		to be eligible for Title IV student financial aid in order to receive HEERF emergency financial aid grants. Title IV eligibility for this question is based on the number of students for whom the institution has received an Institutional Student Information Record (ISIR) plus the number of students who completed any alternative form developed by the	
enrollment during the reporting period? Students Not Eligible Who Received Grants 321 The percentage of students who received emergency financial aid grants who were not Title IV eligible throughout their enrollment during the reporting period is Percentage of Students Not Eligible Who Received Grants	i)	during the reporting period is Percentage of Enrolled Students Not Eligible	
enrollment during the reporting period is Percentage of Students Not Eligible Who Received Grants	S	enrollment during the reporting period? Students Not Eligible Who Received Grants	
	i)	enrollment during the reporting period is Percentage of Students Not Eligible Who Received Grants	

What percentage of students received emergency grants and how much did students receive in emergency grants by fund type and student type?

Note: Institutions must provide complete answers to each question.

d) What number of students were enrolled, what number received emergency grants, and how much grant aid did the students receive by IPEDS race/ethnicity categories?

Race/Ethnicity (IPEDS categories)	Enrolled student count (unduplicated)	Number of students who received at least one Emergency Financial Aid Grant (unduplicated)	What was the total amount of Emergency Financial Aid Grants disbursed to students through all HEERF funds?	Average HEERF Amount Awarded
American Indian or Alaska Native	Count 200	Number 66	Amount \$50,265.88	Amount \$761.60
Asian	Count 94	Number 31	Amount \$ 25,053.40	Amount \$808.17
Black or African American	Count 479	Number 243	Amount \$ 225,231.95	Amount \$926.88
Hispanic/Latino	Count 813	Number 249	Amount \$ 192,345.16	Amount \$772.47
Native Hawaiian or Other Pacific Islander	Count 9	Number 0	Amount \$ 0.00	Amount
White	Count 2,916	Number 935	Amount \$ 734,132.01	Amount \$785.17
Two or more races	Count 0	Number 0	Amount \$ 0.00	Amount
Race/ethnicity unknown				

	Count 30	Number 9	Amount \$ 9,250.00	Amount \$1,027.78
Nonresident alien	Count 9	Number 0	Amount \$0.00	Amount
Students not categorized in IPEDS	Count 0	Number 0	Amount \$ 0.00	Amount

Emergency Grants - Gender and Age

What percentage of students received emergency grants and how much did students receive in emergency grants by fund type and student type?

Note: Institutions must provide complete answers to each question.

e) What number of students were enrolled, what number received emergency grants, and how much grant aid did the students receive by IPEDS gender categories?

Gender/Age (IPEDS categories)	Enrolled student count (unduplicated)	Number of students who received at least one Emergency Financial Aid Grant (unduplicated)	What was the total amount of grants disbursed to students through all HEERF funds?	Average HEERF Amount Awarded
Men	Count 1,742	Number 475	Amount \$ 380,899.43	Amount \$801.89
Women	Count 2,808	Number 1,058	Amount \$ 855,378.97	Amount \$808.49

e)	What number of students were enrolled, what number received emergency grants, and how much grant aid did the
	students receive by IPEDS gender categories?

Gender/Age (IPEDS categories)	Enrolled student count (unduplicated)	Number of students who received at least one Emergency Financial Aid Grant (unduplicated)	What was the total amount of grants disbursed to students through all HEERF funds?	Average HEERF Amount Awarded
Students not categorized in IPEDS	Count 0	Number 0	Amount \$ 0.00	.Amai.int

f) What number of students were enrolled, what number received emergency grants and how much grant aid did the students receive by IPEDS age categories?

Institutions should follow IPEDS Fall enrollment guidelines (https://nces.ed.gov/ipeds/use-the-data/survey-components/8/fall-enrollment) for when to capture a student's age. For example, institutions operating on a traditional academic year calendar (semester, trimester, quarter, or 4-1-4) report Fall enrollment as of the institution's official fall reporting date or October 15. Institutions operating on a calendar that differs by program or that enrolls students on a continuous basis (referred to as program reporters) report Fall enrollment as students enrolled any time during the period August 1 and October 31.

Ages 25 and older	Count 1,457	Number 666	Amount \$ 542,272.96	Amount \$814.22
Ages 24 and younger	Count 3,093	Number 869	Amount \$694,005.44	Amount \$798.63
Age not available in administrative records (e.g., IPEDS, FAFSA, etc.)	Count 0	Number 0	Amount \$0.00	Amount

Providing additional Emergence	y Financial Aid Grants to students.	
Amount in (a)(1) institutional dollars \$0.00	Amount in (a)(2) dollars, if applicable \$0.00	Amount in (a)(3) dollars, if applicable \$0.00
Explanatory Notes		
Using Emergency Financial Aid forgiveness, room, board, tuitio	Grants to cover student outstanding acon, or fees.	count balances for costs such as debt
Amount in (a)(1) institutional dollars \$0.00	Amount in (a)(2) dollars, if applicable \$0.00	Amount in (a)(3) dollars, if applicable \$0.00
Explanatory Notes		
Indirect cost recovery/facilities	and administrative costs charged on the	e grants.
Amount in (a)(1) institutional dollars \$93,220.00	Amount in (a)(2) dollars, if applicable \$0.00	Amount in (a)(3) dollars, if applicable \$ 0.00
Explanatory Notes		

Amount in (a)(1) institutional dollars \$ 367,863.00	Amount in (a)(2) dollars, if applicable \$0.00	Amount in (a)(3) dollars, if applicable \$ 0.00
Explanatory Notes		
environment.	ts of high-speed internet to students or	raculty to transition to an online
mount in (a)(1) institutional dollars 5 5 1,018.00	Amount in (a)(2) dollars, if applicable \$0.00	Amount in (a)(3) dollars, if applicable \$0.00
Explanatory Notes		
	to reduce housing density; paying for h d; paying travel expenses for students v is interruptions. Amount in (a)(2) dollars, if applicable \$0.00	
Explanatory Notes		
Subsidizing food service to redu	ce density in eating facilities, to provide	e pre-packaged meals, or to add hours to
ood service operations to accor	mmodate social distancing.	
mount in (a)(1) institutional dollars 5 0.00	Amount in (a)(2) dollars, if applicable \$0.00	Amount in (a)(3) dollars, if applicable \$0.00
Explanatory Notes		

Costs related to operating additional class sections to enable social distancing, such as those for hiring m	nore
instructors and increasing campus hours of operations.	

Amount in (a)(1) institutional dollars \$ 10,200.00	Amount in (a)(2) dollars, if applicable \$0.00	Amount in (a)(3) dollars, if applicable \$0.00
Explanatory Notes		11
that received funds under the HEERF (a)(2) programs (A may expend them on the acquisition of real property, re	103), signed into law by President Biden on March 15, 20 ALN 84.425J; T84.425K; 84.425L; 84.425M). Specifical enovations, or construction related to preventing, prepari perty projects supported by HEERF (a)(2) grant funds, gra	ly, IHEs that received HEERF (a)(2) grant funds now ng for, and responding to the coronavirus. Before
Amount in (a)(2) dollars, if applicable \$ 0.00		
	nal instructional equipment and supplies tudents sharing equipment or supplies d uses.	
Amount in (a)(1) institutional dollars \$15,271.00	Amount in (a)(2) dollars, if applicable \$ 0.00	Amount in (a)(3) dollars, if applicable \$0.00
Explanatory Notes		//
Purchasing faculty and staff training in	online instruction; or paying additional	funds to staff who are providing

training in addition to their regular job responsibilities.

Amount in (a)(1) institutional dollars
\$0.00

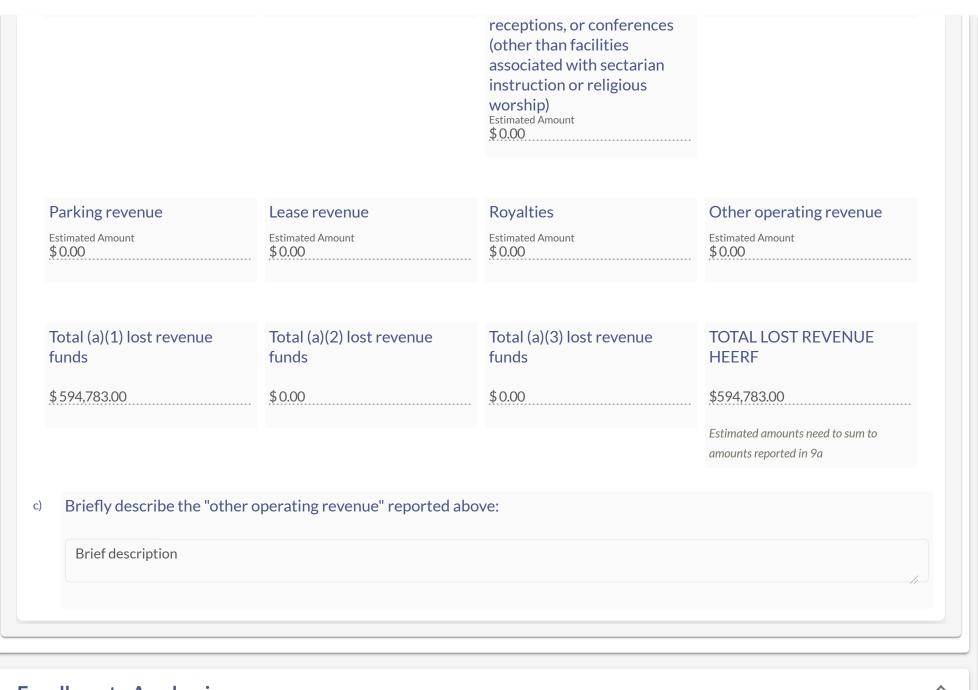
Amount in (a)(2) dollars, if applicable
\$0.00

Amount in (a)(3) dollars, if applicable
\$0.00

Explanatory Notes		
	nal equipment or software to enable dis ks to parking lots or public spaces, etc.	stance learning, or upgrading campus
Amount in (a)(1) institutional dollars \$ 640,246.00	Amount in (a)(2) dollars, if applicable \$ 0.00	Amount in (a)(3) dollars, if applicable \$ 0.00
Explanatory Notes		//
guidelines.	es to monitor and suppress coronavirus To the extent that campus safety and operations were no	·
Amount in (a)(1) institutional dollars \$ 1,477,460.00	Amount in (a)(2) dollars, if applicable \$ 0.00	Amount in (a)(3) dollars, if applicable \$ 0.00
Explanatory Notes		
	al aid applicants about the opportunity family member or independent student Act of 1965.	
Amount in (a)(1) institutional dollars \$ 0.00	Amount in (a)(2) dollars, if applicable \$ 0.00	Amount in (a)(3) dollars, if applicable \$ 0.00

Explanatory Notes		//-
Replacing lost revenue from all source Please see the Department's HEERF Lost Revenue FAG revenue.	es. Qs (March 19, 2021) for more information regarding wha	t may be appropriately included in an estimate of lost
Amount in (a)(1) institutional dollars \$ 594,783.00	Amount in (a)(2) dollars, if applicable \$ 0.00	Amount in (a)(3) dollars, if applicable \$ 0.00
Explanatory Notes		11
Other Uses of (a)(1) Institutional Port	ion funds.	
Amount in (a)(1) institutional dollars \$ 0.00		
Explanatory Notes		//-
Other uses of (a)(2) or (a)(3) funds, if a	applicable.	
	Amount in (a)(2) dollars, if applicable \$ 0.00	Amount in (a)(3) dollars, if applicable \$0.00
Explanatory Notes		//-
Annual Institutional Expenditures for	each Program	

Amount in (a)(1) institutiona \$3,250,061.00 Total of Institution Amount in all institutional do \$3,250,061.00	\$0.00 al Annual Expenditures	nt in (a)(2) dollars, if O	f applicable	Amount in (a)(3 \$0.00	s) dollars, if app	olicable
st Revenue						
These categories are the cat	of the lost revenue repo egories described in Question 3 of to foffices/list/ope/heerflostrevenuefac	he HEERF Lost Rev			of the fol	lowing sources:
Academic Resources Estimated Amount \$0.00	Unpaid student accounts receivable or other student account debts (including tuition, fees, and institutional charges)	Estimated Amo		Enrollment declinincluding reduced tuition, fees, and institutional charestimated Amount \$568,582.00	d _E	Supported research Stimated Amount 50.00
	Estimated Amount \$ 26,201.00					
Summer terms and cam Estimated Amount \$0.00	Auxiliary service Estimated Amount \$0.00	es sources	Cancelled Estimated Amou \$0.00	ancillary events	Disrupt Estimated \$0.00	tion of food service Amount
Dormitory services Estimated Amount \$ 0.00	Childcare service Estimated Amount \$ 0.00	es		lities or venues, xternal events ddings,	Bookst Estimated \$ 0.00	ore revenue ^{Amount}



Enrollment - Academic

Provide the unduplicated count of students who were enrolled at least once as a degree/certificate seeking student within the reporting period and their enrollment status at the end reporting period. The three statuses (completed, withdrawn,

Enrollment status for all degree/certificate-seeking students for the current reporting period

	Number of degree/certificate seeking students	Number of degree/certificate seeking students who completed a program at your institution during the reporting period	Number of degree/certificate seeking students who did not complete during the reporting period but were still enrolled at your institution (i.e., last enrollment record at the end of the reporting period is not a withdraw record)	Number of degree/certificate seeking students who did not complete and withdrew from your institution (i.e., no completion record during the reporting period and the last enrollment record at the end of the reporting period is a withdraw record)
Academic level UNDERGRADUATE STUDENTS For students in both undergraduate and graduate categories, classify as a graduate student	Number 4,550	Number 841	Number 2,206	Number 1,503
Academic level GRADUATE STUDENTS For students in both undergraduate and graduate categories, classify as a graduate student	Number O	Number 0	Number 0	Number 0

Designate the student as a Pell grant recipient if the student was a Pell grant recipient at any time within the applicable reporting period	Number 1,756	Number 380	Number 839	Number 537
Pell grant status (undergraduates only) NON-PELL GRANT RECIPIENTS Designate the student as a Pell grant recipient if the student was a Pell grant recipient at any time within the applicable reporting period	Number 2,794	Number 461	Number 1,367	Number 966
Enrollment intensity PART-TIME For students who had multiple enrollment intensities, classify as full-time	Number 2,286	Number 314	Number 979	Number 993
Enrollment intensity FULL-TIME For students who had multiple enrollment intensities, classify as full-time	Number 2,264	Number 527	Number 1,227	Number 510

Enrollment - Race

Provide the unduplicated count of students who were enrolled at least once as a degree/certificate seeking student within the reporting period and their enrollment status at the end reporting period. The three statuses (completed, withdrawn, and still enrolled) need to add up to the total number of students enrolled.

Enrollment status for all degree/certificate-seeking students for the current reporting period

a) Complete the following table for the applicable reporting period

	Number of degree/certificate seeking students	Number of degree/certificate seeking students who completed a program at your institution during the reporting period	Number of degree/certificate seeking students who did not complete during the reporting period but were still enrolled at your institution (i.e., last enrollment record at the end of the reporting period is not a withdraw record)	Number of degree/certificate seeking students who did not complete and withdrew from your institution (i.e., no completion record during the reporting period and the last enrollment record at the end of the reporting period is a withdraw record)
Race/ethnicity (IPEDS categories) AMERICAN INDIAN OR ALASKA NATIVE	Number	Number	Number	Number
	200	35	110	55
Race/ethnicity (IPEDS categories) ASIAN	Number 94	Number 19	Number 63	Number 12
Race/ethnicity (IPEDS categories) BLACK OR AFRICAN AMERICAN	Number	Number	Number	Number
	479	79	286	114
Race/ethnicity (IPEDS categories) HISPANIC/LATINO	Number	Number	Number	Number
	813	139	527	147

Race/ethnicity (IPEDS categories) NATIVE HAWAIIAN OR OTHER PACIFIC ISLANDER	Number 9	Number 0	Number 8	Number 1
Race/ethnicity (IPEDS categories) WHITE	Number 2,916	Number 561	Number 1,715	Number 640
Race/ethnicity (IPEDS categories) TWO OR MORE RACES	Number 0	Number 0	Number 0	Number 0
Race/ethnicity (IPEDS categories) RACE/ETHNICITY UNKNOWN	Number 30	Number 4	Number 23	Number 3
Race/ethnicity (IPEDS categories) NONRESIDENT ALIEN	Number 9	Number 4	Number 3	Number 2

Enrollment - Gender/Age

Provide the unduplicated count of students who were enrolled at least once as a degree/certificate seeking student within the reporting period and their enrollment status at the end reporting period. The three statuses (completed, withdrawn, and still enrolled) need to add up to the total number of students enrolled.

Enrollment status for all degree/certificate-seeking students for the current reporting period

a) Complete the following table for the applicable reporting period

	Number of degree/certificate seeking students	Number of degree/certificate seeking students who completed a program at your institution during the reporting period	Number of degree/certificate seeking students who did not complete during the reporting period but were still enrolled at your institution (i.e., last enrollment record at the end of the reporting period is not a withdraw record)	Number of degree/certificate seeking students who did not complete and withdrew from your institution (i.e., no completion record during the reporting period and the last enrollment record at the end of the reporting period is a withdraw record)
Gender (IPEDS categories) WOMEN	Number 2,808	Number 549	Number 1,664	Number 595
Gender (IPEDS categories) MEN	Number 1,742	Number 292	Number 1,071	Number 379
Age (IPEDS categories) AGES 25 AND OLDER	Number 1,457	Number 415	Number 614	Number 428
Age (IPEDS categories) AGES 24 AND YOUNGER	Number 3,093	Number 426	Number 1,592	Number 1,075

FTE Positions

Provide the number of full-time equivalent (FTE) positions as of the listed reporting dates by IPEDS categories. (The number of FTE positions includes all staff regardless of whether the position is funded by Federal, State, local, or other funds—including instructional and non-instructional staff and contractors—and equals the sum of the number of full-time positions plus the full-time equivalent of the number of part-time positions).

Instructional Staff

An occupational category that is comprised of staff who are either: 1) Primarily Instruction or 2) Instruction combined with research and/or public service. The intent of the Instructional Staff category is to include all individuals whose primary occupation includes instruction at the institution.

Full-time equivalent (FTE) positions as of November 1, 2022

Non-Instructional Staff

Full-time equivalent (FTE) positions as of November 1, 2022

312

